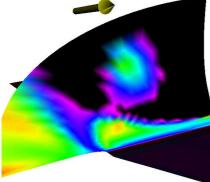
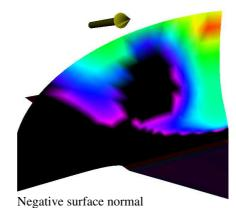


Color Plate 2: Delta wing flow strain rate deviator -> negative surface normal

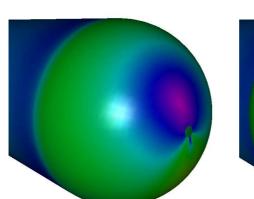


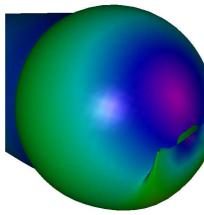
Positive surface normal



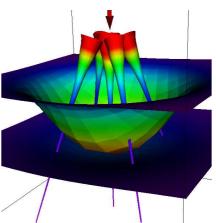
Color Plate 3: Delta wing flow strain rate deviator -> directional visualization

Negative surface normal, wider focus

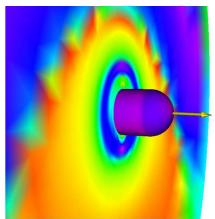


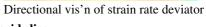


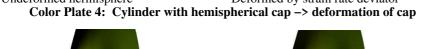
Undeformed hermisphere Deformed by strain rate deviator

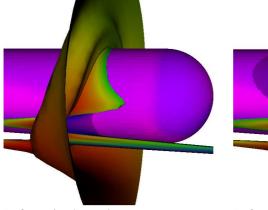


Color Plate 1: Minor hyperstreamlines with two deformed z-axis slices

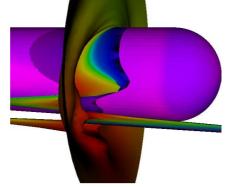








Deformation by strain rate



Deformation by strain rate deviator Color Plate 5: Cylinder with hemispherical head -> grid slice